

A Comprehensive Framework for High Impact Reading & Writing Instruction

Friday, October 20th

9:00am - 11:00am

Presenters: Lisa Thomas Calico Clark



Our learning objectives

In this workshop, we will simulate a dynamic and interactive primary literacy block that includes:

- interconnected language, reading, and writing experiences
- demonstration/mini-lessons within a workshop format that provides scaffolded supports for small group work and independent practice



- the word starts with 'm'
- the word has 3 letters
- the word has 2 syllables
- the word has a long 'e' sound
- it's something you ride in
- ▶ it's a word that means the opposite of **night**

1	/			
	after	day	jump	rain
	and	did	kick	ride
	animal	down	like	said
	are	for	little	school
	be	friend	look	she
	best	from	made	sister
	because	get	new	teacher
	big	give	night	that
	boy	good	off	them
	brother	had	out	there
	can	here	people	very
	car	house	play	what
	children	how	quit	you
١	(

Easily differentiated to be responsive to your students' varied abilities & needs. Can be adapted to use with vocabulary words from across the curriculum, and extended to a literacy centre/station — Portable Personalized Word Wall Folders.



Kindergarten to Grade 3 - ELA Big Ideas

- Language and story can be a source of creativity and joy
- Stories and other texts help us learn about ourselves and our families

- → and our communities (Grade 2/3)
- ✓ Stories and other texts can be shared through pictures & words
 - → Stories can be understood from different perspectives (Gr 3)
- ✓ Everyone has a unique story to share
- ✓ Through listening and speaking, we connect with others and share our world
- ✓ Playing with language helps us discover how language works
 - Using language in creative and playful ways helps us understand how language works (Gr 3)
- Curiosity and wonder lead us to new discoveries about ourselves and the world around us



Elements of a Comprehensive Literacy Block

Whole class instruction - what's our purpose?

- ✓ intentional and thoughtful conversation to support language development
- ✓ direct instruction mini—lessons to model what good word
 solvers, readers, and writers think and do students observe
 the reading/writing process
- ✓ building community, connection, trust, safety, belonging
- ✓ building students' identities as readers and writers
- ✓ connecting students to the joy of stories and texts through interactive read alouds
- making the connections between thinking, talking, reading, and
 writing explicit and meaningful
- equip students with an expanding toolkit of word solving strategies they can use independently in their reading and writing experiences

POPEY

Elements of a Comprehensive Literacy Block

Small group work - what's our purpose?

- ✓ teacher acting as coach or guide for students as they practice
 new literacy skills
- teacher can have quick and informal reading and writing conferences with students within the group
- socially supported activities, as students practice their literacy skills with a small group of peers
- students participate in group reading and writing problem solving and conversations
- ✓ students participate in enjoyable literacy experiences and build their confidence interacting with texts
- √ students develop the strategies needed to be successful
 readers and writers



Elements of a Comprehensive Literacy Block

Independent reading, writing, word solving

- what's our purpose?
- ✓ students choose texts, topics and stories to read and write about
- √ read and write by themselves or with a partner
- ✓ have the time to practice the literacy skills they've been taught
- √ develop fluency, comprehension, and writing skills
- ✓ use known words and word solving skills to write unknown words
- ✓ use resources in the room to help them write
- understanding the power of reading and writing to share stories and ideas with each other
- ✓ enjoy reading and writing on their own
- ✓ strengthen their identity as a reader and a writer



Comprehensive & Connected Literacy Experiences

WHOLE CLASS

Thinking





Talking



Writing



Reading

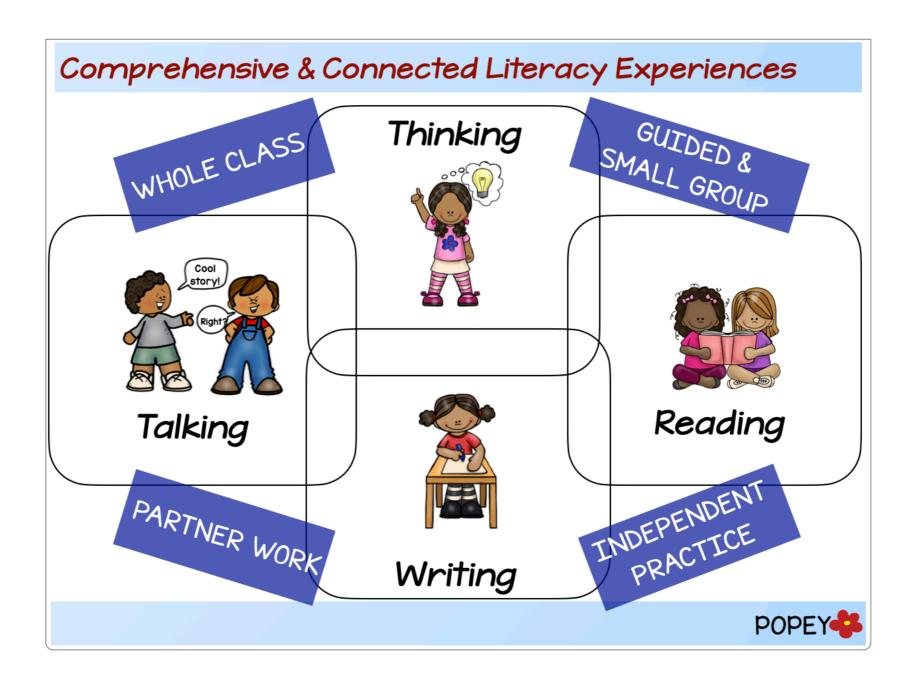
PARTNER WORK

INDEPENDENT



Reflect & Share

What's a strength area and a stretch area for you?





The Morning Meeting

- * helps children feel welcome
- * sets the tone for the day
- * creates a climate of trust
- * increases student confidence and investment in learning
- * provides a meaningful context for teaching & practicing academic skills
- * encourages cooperation, inclusion
- * improves children's communication skills
- * room for great variation from day to day, within a very predictable format

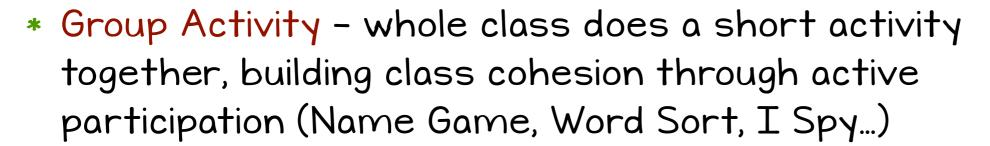






The Morning Meeting Format

- * Greeting children greet each other (handshakes, high fives, clapping, singing, etc.)
- * Sharing students share some news of interest and respond to each other (e.g. what is your Halloween costume this year?)



* News & Announcements – students develop language skills and learn about the events in the day ahead by reading/discussing a daily message posted by their teacher (doubles as reading/writing instruction)







The Morning Meeting in Action!



- Greeting we did this earlier (share where you are, what you're teaching, what muppet you feel like)
- 2. Sharing favourite memory (or souvenir) from your summer break



- 3. Group Activity questions & comments on others' sharing
- 4. News & Announcements what we'll be doing together in this workshop
 - interconnected language, reading, and writing experiences
 - mini-lessons within a workshop format that provides scaffolded supports for small group work and independent practice



Word Ladders

- * Rearrange letters food that comes from animals
- * Rearrange letters not wild
- * Change 1 letter to get possession of something or to grab
- * Change 1 letter a story
- * Change 1 letter not short
- * Change 1 letter a fee paid for a service; e.g. a bridge crossing
- * Minus 2 letters, add 1 letter a weight; 2,000 pounds
- * Add 1 letter to have divided something by pulling it apart
- * Change 1 letter to have caused something to deteriorate
- * Change 1 letter what teams must do together

team

Comprehensive Literacy

→ and, and, and...

Decodable texts	VS.	Authentic literature
Research		Classroom Practice
The art of teaching		The science of reading
Individual student needs	VS.	Whole class efficiency
Direct instruction	VS.	Discovery learning
Practice in isolation	VS.	Practice in context
Mastery of skills	VS.	Joy of reading
Structure	VS.	Choice
Urgency	VS.	Јоу



Phonological Awareness

-refers to the ability to recognize and manipulate the spoken parts of sentences and words, and involves a continuum of skills that develop over time and are crucial for reading & spelling success:

- * rhyme, alliteration, syllables, blending/segmenting, and...
- * the most sophisticated and last to develop is phonemic awareness

Phonemic Awareness

-refers to oral language and is the understanding that spoken words are made up of individual sounds called phonemes



Phonics

-refers to print, and is the knowledge of letter/sound relationships and the ability to apply that knowledge to encoding (writing) and decoding (reading)



Readiness Skills

The two best predictors of early reading success are phonemic awareness and a student's understanding of the alphabetic principle.

Phonemic Awareness

Students' ability to hear and manipulate the smallest units of sound in a word — phonemes

Alphabetic Principle

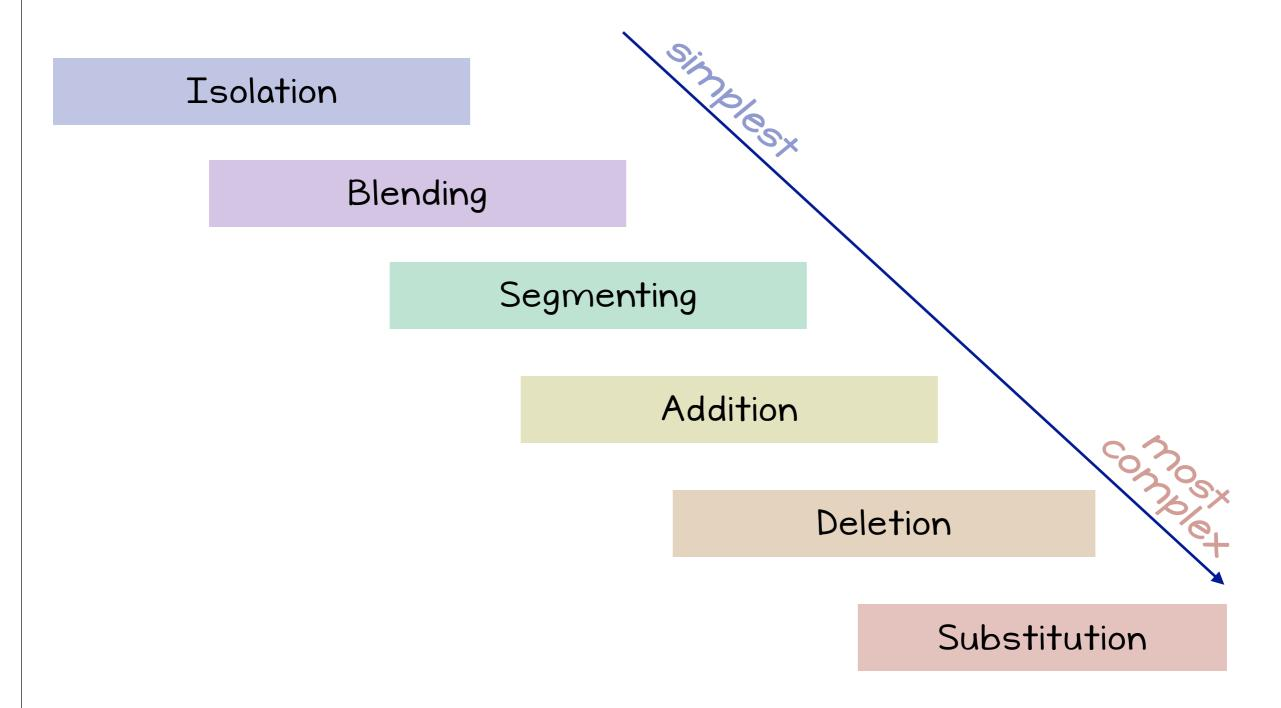
The understanding that there are systematic and predictable relationships between written letters and spoken sounds.





A scope and sequence for phonemic awareness

...the understanding that spoken words are made up of individual sounds





One minute direct instruction lesson

Rhyme Recognition & Repetition

Rhyme Repetition

T says word pair, Students repeat:

hop/mop ran/fan wet/jet mad/dad

Examples:

go/no
yes/me
sad/mad
out/pig
run/fun
in/lap
rip/bag

Role of the Educator

educator says the word pairs

Role of the Students

Students repeat the word pairs and show thumbs up if the words rhyme, thumbs down if the words don't rhyme.



One minute direct instruction lesson

Onset fluency

Examples:

baker /b/
puppy /p/
dinner /d/
gentle /j/
happy /h/

Role of the Educator

educator says a word

Role of the Students

 Students repeat the word and isolate the onset (first sound)

Onset Fluency

T says word, Students say word, then isolate the onset

T: funny S: funny /f/

One minute direct instruction lesson

Blending Phonemes

Examples:

$$b-a-1$$

$$f-1-a-g$$

$$g-1-a-s$$

Blending Phonemes

T says the phonemes for each word, Students blend the sounds & say whole word

T: b-l-a-k Ss: b-l-a-k ... black

Role of the Educator

- educator says the phonemes for each word

Role of the Students

Students blend the sounds to say the whole word



One minute direct instruction lesson

Segmenting Phonemes

Examples:

hop

run

map

play

slug

grab

Role of the Educator

- educator says the word

Role of the Students

 Students repeat the word and segment it into phonemes

Segmenting Phonemes

T says the word, Students say word, then segment it

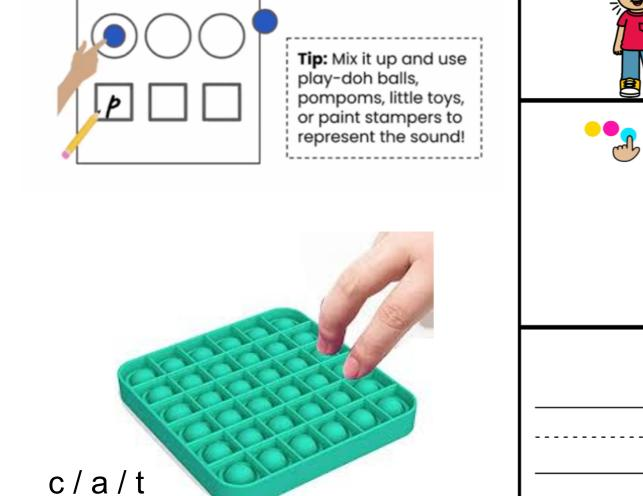
T: flip

Ss: flip f-l-i-p

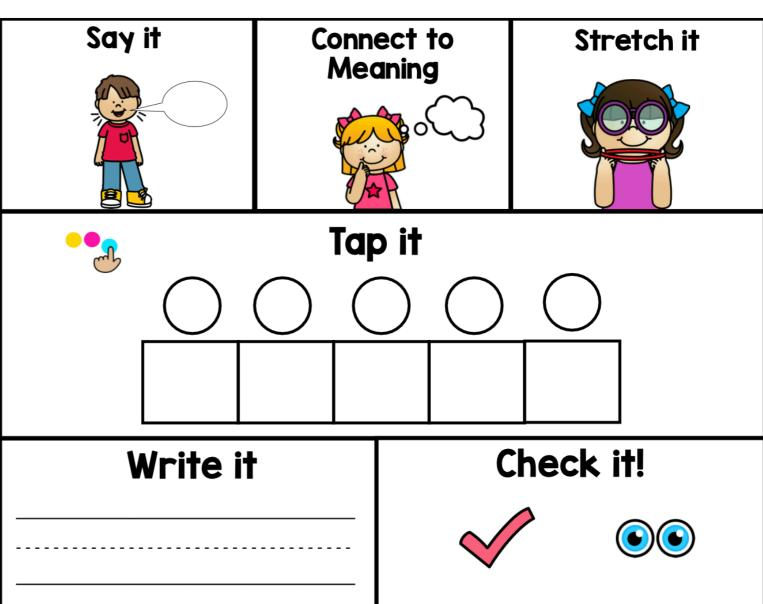


Small Group Supports for Phonemic Awareness

Manipulatives to support phonemic awareness & orthographic mapping




Elkonin Boxes





Connecting Our Literacy Learning to the Land



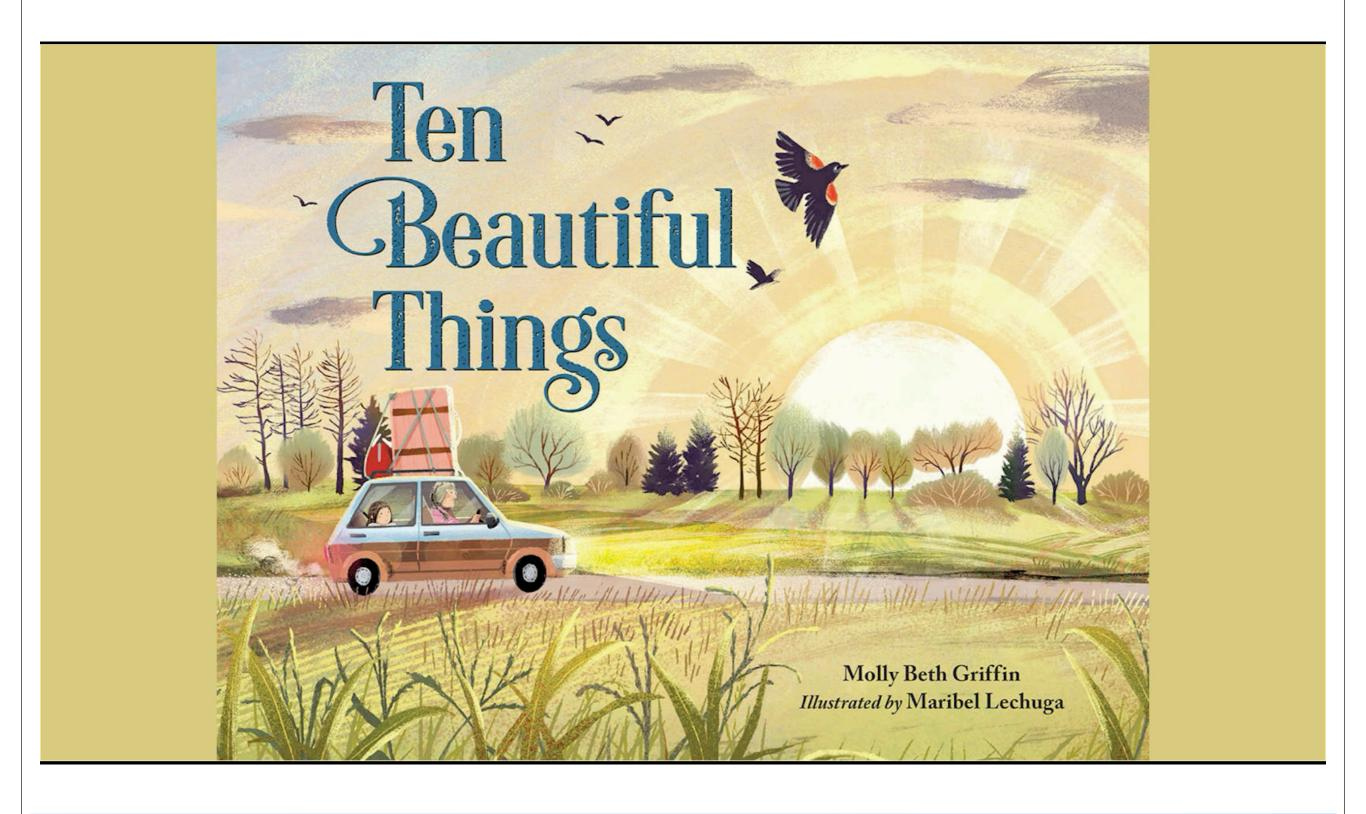
People build connection and reconnection to land, culture, community, and place

Children develop a sense of place when they connect with their local communities and outdoor environment. Early learning is "of a place" when children and educators engage with local histories with respectful curiosity and a desire to contribute and share. Indigenous peoples have been the knowledge keepers of these places for hundreds of generations.

Indigenous languages are some of the voices of these places.



Read Aloud - Ten Beautiful Things





Workshop Flow

Mini-Lesson:

<10 minutes

Students Working: 30 - 45 minutes

Sharing: 5 minutes mini-lesson

focus on a skill or strategy

> ☆connect ☆teach

3 sharing

- teacher
- students
- ★celebrate ★link

whole class

Teacher is:

-conferring with students

-teaching small groups

-providing mid-workshop small teaching moments

Students are:

-working privately

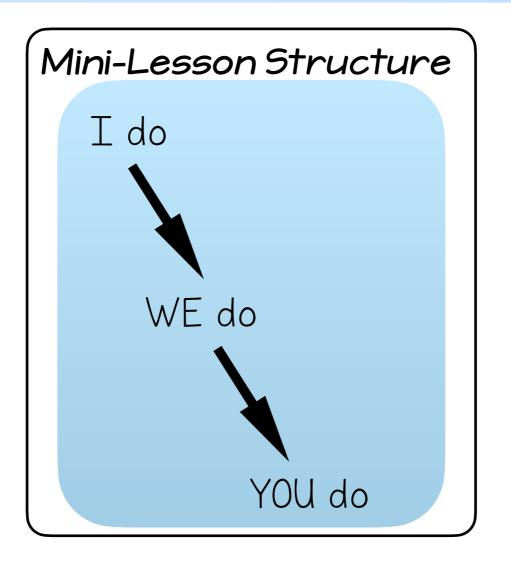
-working with a partner

-working in a group

2 independent practice time



Mini-Lesson & Read Aloud - Connecting & Noticing






- * mini, not maxi (five minutes)
- * strategy-focused
- * model, model, model
- * direct and explicit instruction
- * guided practice in a safe, supportive setting
- * transfer to independence



Connecting Stories to Our Environment



Consider the 10 beautiful things Lily and her Gram found on their journey...

- * Take FIVE minutes of your 10 minute break time to go on a 'search and record' walk around your environment, and write down as many beautiful things as you can find
- * Record them on a notepad (or you can take photos)
- * Come on back to your computer by the time the song ends



Connecting Stories to Our Own Lives





Sharing

—Choose one of your beautiful things to describe, and share a brief description in the chat box

Connecting

- -Read through what everyone is sharing in the chat box
- -Select a beautiful thing that resonates with you, and
- -Type in a connection or gratitude for someone else's share:
 - -e.g. "Rachel, that maple tree changing colour sounds beautiful. My grandparents had a giant red maple in their front yard."

Adapted SMALL GROUP - Thinking/Talking/Writing about Reading



Skilled Comprehenders Use These Strategies

- * connecting to prior knowledge schemas
- * self-questioning ask themselves questions about the text
 - an essential component of planning to understand a text
- * predicting using prior knowledge and clues from text to make hypotheses about the text content
- * using text structure organize text information to make meaning
- * visualizing mental imagery to remember information from texts
- * making inferences integrate bits of info and fill in the gaps
- * summarizing prioritize the importance of info to get the 'gist'
 - this requires complex working memory and cognitive flexibility

We can explicitly model these comprehension skills and engage students in conversations that allow them to practice language comprehension.

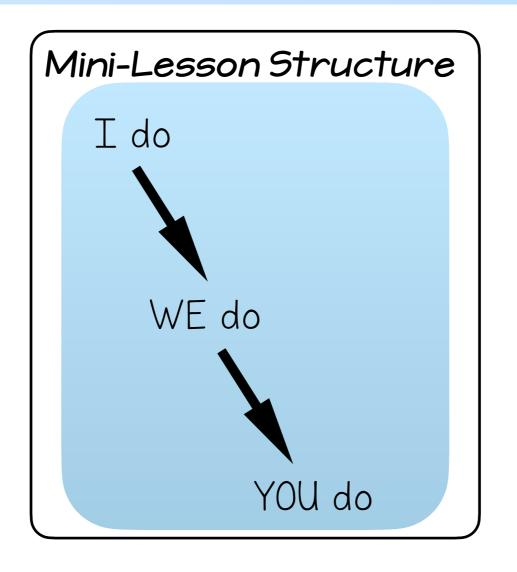


Principles of impactful independent reading

Principle	Why?	How?
Time	Volume of reading is key in growth	 prioritize independent reading by putting it into your plans first celebrate where students already are in their stamina
Choice	Students are more motivated to read when they get to choose what they read	 conduct class discussions about considerations when choosing books advertise books and have students advertise books
Talk	Talk leads to improved comprehension and builds community	 include partner time in independent reading conduct inquiries into purposeful talk
Teacher Support	Feedback is one of the most impactful tools we have for raising student achievement	 design a schedule that includes conferring and small group work take notes and be prepared to teach



Mini-Lesson & Read Aloud - Learning New Vocabulary





- * mini, not maxi (five minutes)
- * strategy-focused
- * model, model, model
- * direct and explicit instruction
- * guided practice in a safe, supportive setting
- * transfer to independence




Interactive Read Alouds to Support Language & Vocabulary





Independent reading vs teacher read-alouds





Interactive read-alouds



Chapter 1

HEADING HOME

t is early September. A female salmon has spent three years in the Pacific Ocean. It is time to leave. She will return to the place she was born. Where she was born is a good place to **spawn**. She begins her long journey home to Washington State.

The salmon swims south. She finds a body of water called an **estuary**. This is where a river meets the ocean. The salmon stays here for several weeks. The mix of salt water and freshwater in the estuary prepares her to live in the river. New muscles develop that will help her sprint and jump. Eggs start to grow in her body. The salmon gobbles down a few more fish. This will be the last meal of her life.

After living most of their lives in the ocean, salmon return to the freshwater rivers from which they came.

7



Interactive read-alouds

FAST FACTS

Name

There are eight types of Pacific salmon:
 Chinook, coho, sockeye, chum, pink, steelhead, masu, and amago.

Diet

- Young salmon eat insects, invertebrates, and plankton.
- Adult salmon eat other fish, squid, eel, and shrimp.

Average Life Span

- Most salmon live for four to five years.
- Chinook salmon live the longest. They live up to seven years.

Size

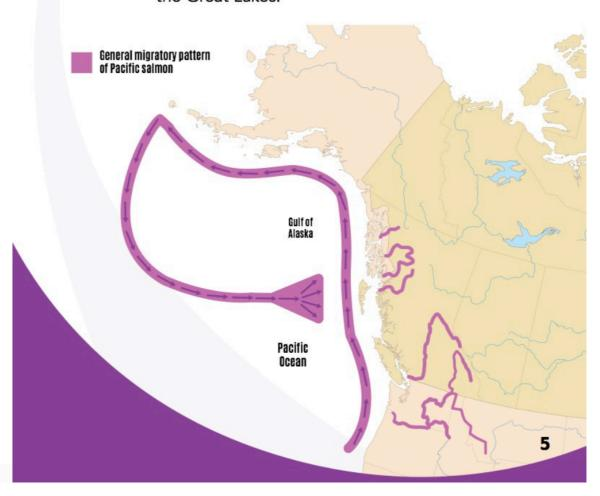
- Adult pink salmon are as small as 20 inches (51 cm) long.
- Chinook salmon can grow up to 5 feet (1.5 m) long.

Weight

- Pink salmon weigh as little as 3 to 5 pounds (1.4–2.3 kg).
- Chinook salmon can weigh as much as 100 pounds (45 kg).

Where They're Found

- Salmon live in the Atlantic and Pacific Oceans.
- Some salmon also live in inland lakes, such as the Great Lakes.







Interactive read-alouds

✓ Read-aloud texts

choose texts that will stretch listening comprehension by providing exposure to rich ideas, wide vocabulary, background knowledge, and novel language structures

GLOSSARY

- current (KUR-uhnt): Current is the movement of water in rivers, streams, and oceans. Salmon swim against the current to find a spot to lay their eggs.
- dam (DAM): A dam is a structure that blocks the flow of water.

 Salmon must get past a dam to continue up the river.
- **estuary (Es-choo-er-ee):** An estuary is a body of water where the ocean meets the river. The salmon stay in the estuary before swimming upstream.
- fertilize (FUR-tult-lize): To fertilize is to make an egg ready to hatch. Male salmon fertilize the female salmon's eggs.
- invertebrates (in-VUR-tuh-brits): Invertebrates are animals without backbones. Salmon eat small invertebrates.
- mucus (MY00-cuss): Mucus is a thick liquid that protects parts of the body. Mucus covers a salmon's scales.
- plankton (PLANGK-tuhn): Plankton are tiny plants and animals floating in the water. Young salmon eat plankton.
- **rapids** (RAP-idZ): Rapids are part of a river where the water flows very quickly. Salmon must be strong to swim through the rapids.
- **SCales** (SKAYLZ): Scales are thin, overlapping plates that cover a salmon's body. Scales protect the salmon from harm.
- **Spawn (SPAWN):** To spawn is to produce young, usually in large numbers. Salmon swim up the river to spawn.



Targeted focus and discussion on new vocabulary

dam

a structure that blocks the flow of water

estuary

a body of water where the ocean meets the river

invertebrates

animals without backbones

plankton

tiny plants and animals floating in the water

rapids

part of a river where the water flows very quickly

scales

thin, overlapping plates that cover a salmon's body



Building our vocabulary

dam

plankton

estuary

rapids

invertebrates

scales

SMALL GROUP - Talking/Reading/Writing/Thinking Connection...

- -Which three words are you most interested in drawing a picture and/or writing a definition of, and why?
- -Tell your group/partner why you chose those words and what they mean.
- -Work alongside someone as you write/draw.

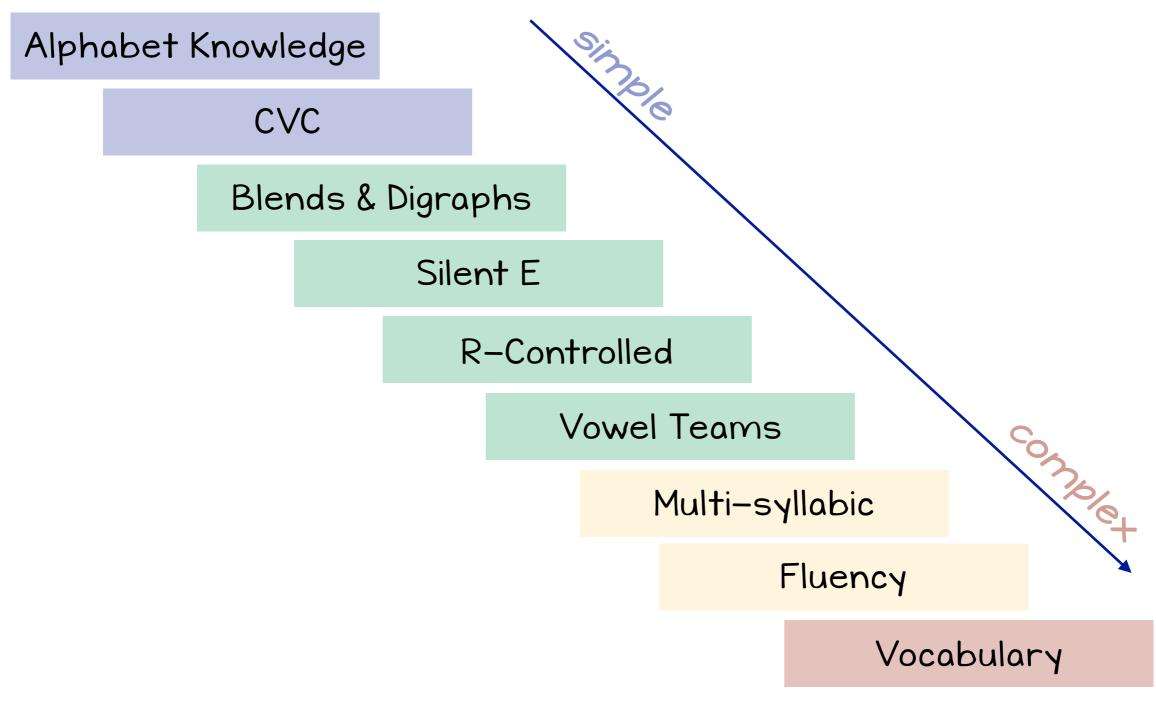


Phoneme Trees: Reviewing Letter-Sound Correspondence





A scope and sequence for phonics instruction



Explicit

Systematic

Cumulative



Characteristics of Strong Phonics Instruction

- √ Readiness Skills
- √ Scope and sequence
- √ Blending
- ✓ Dictation
- ✓ Word Awareness Activities
- √ Teaching High-Frequency Words
- √ Reading Connected Text

Active * Social * Reflective





High-leverage instructional routines for phonics instruction

Explicitly and systematically teach the secrets of how to crack the written code.

- ✓ Let's play with sounds daily
- ✓ Let's study something new 1-3 times per week
- ✓ Let's blend some words daily
- ✓ Let's build some words 2-3 times per week
- ✓ Let's write some words 2-3 times per week
- ✓ Let's study some spellings 2-3 times per week
- ✓ Let's read! daily
- ✓ Let's review something that was a little tricky as needed

Including both systematic phonics and meaningful interactions with texts leads to the most powerful outcomes for beginning readers.



A Phonics Lesson

*Blending

*Dictation

*Word Awareness Activities

The same letter/sound focus through each lesson part...













REVIEW IT

- Review High Frequency Words
- → Name letters and sounds

HEAR IT

➡ Phonemic Awareness **TEACH IT**

Name new skill/sound **DECODE IT**

→ Decode words with target sound SPELL IT

⇒ Spell words with target sound READ IT

⇒ Read word lists, sentences or decodable books

^{*}These last two steps should be approximately 50% of your lesson time. Blevins states "students progress at a much faster rate in phonics when the bulk of instructional time is spent on applying the skill to authentic reading and writing experiences" (2017).



Word Chains

Sample teacher language for Word Work

Teacher Language

Skill

(Begin with mat.) Change mat to sat.

encoding

Change the S to an F. Now tell me what word you have?

decoding

Change fat to fit.

encoding

Change the F to an S. What word is that?

decoding

What letter do you need to change sit to lit?

encoding

Now add an S to the beginning of lit. What word do you get?

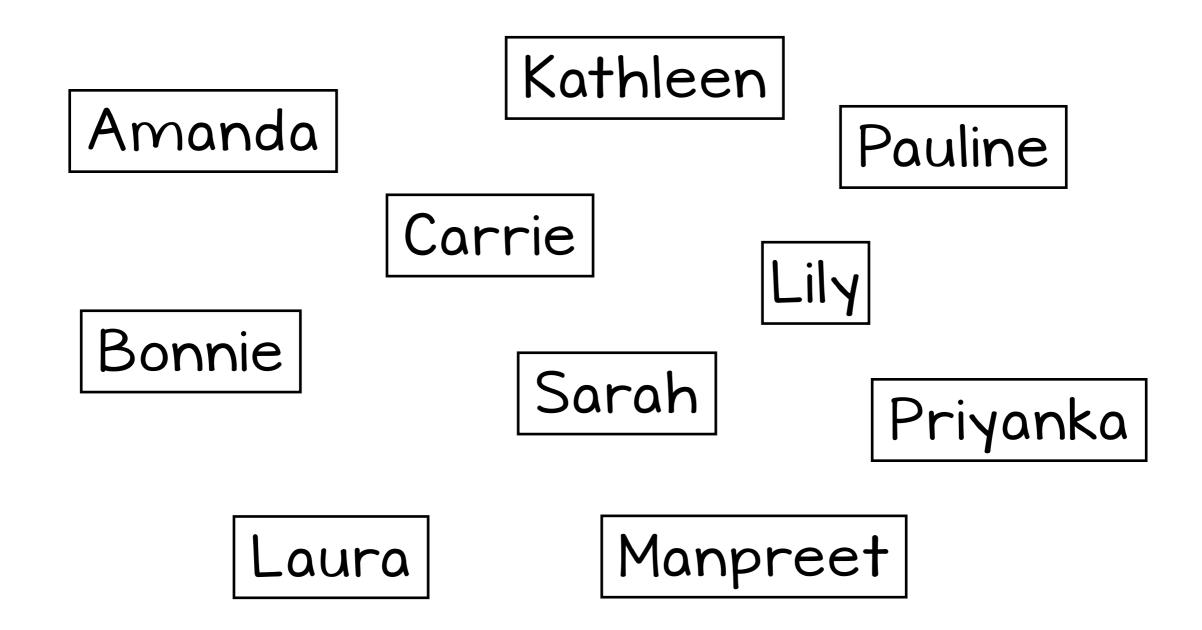
decoding




Name and word sorts

Using these names, how could you sort or group them together?

-syllables, beginning sounds, ending sounds/letters, short/long vowels, vowel teams, etc.







Engagement deepens further as children actually deploy their developing phonics and spelling abilities to read and write texts to inform, persuade, entertain, and innovate.

-Nell Duke


Goals for Launching Your Writers' Workshop


- * Build a safe writing community
- * Establish rituals and routines
- * Generate lots of thinking, talk and writing
- * Develop the understanding that all good writing has meaning, detail, structure and pacing


You and your students **first** enjoy and respond to literature **as readers** and then later come back to the familiar text **as writers** in Writing Workshop mini-lessons.




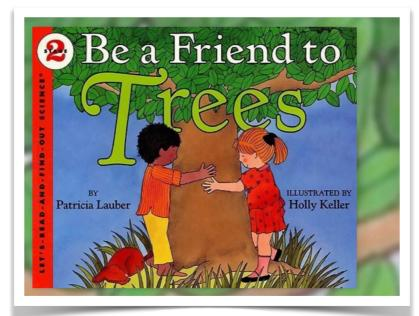
Mentor Texts to Launch Persuasive Writing Activities










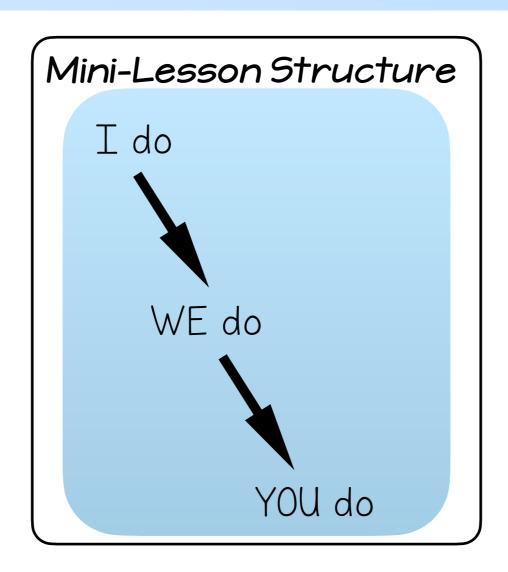






Mini-lesson & read aloud - Persuasive Writing








- * mini, not maxi (five minutes)
- * strategy-focused
- * model, model, model
- * direct and explicit instruction
- * guided practice in a safe, supportive setting
- * transfer to independence



Convince Your Reader with Persuasive/Opinion Writing

Convince Your Reader!













Opinion/Review Writing

What's YOUR rave review?

Think about your favourite restaurant, bakery, or coffee shop, and convince your readers (all of us!) why it's so great.

- * Start with an attention—grabbing opening
- * Write your opinion
- * Give lots of reasons
- * Add details
- * Talk back (Some people say but I still think that...)
- * Use sparkly words incredible, delicious, amazing, wonderful, delightful

SMALL GROUP - Talking/Reading/Writing/Thinking Connection...

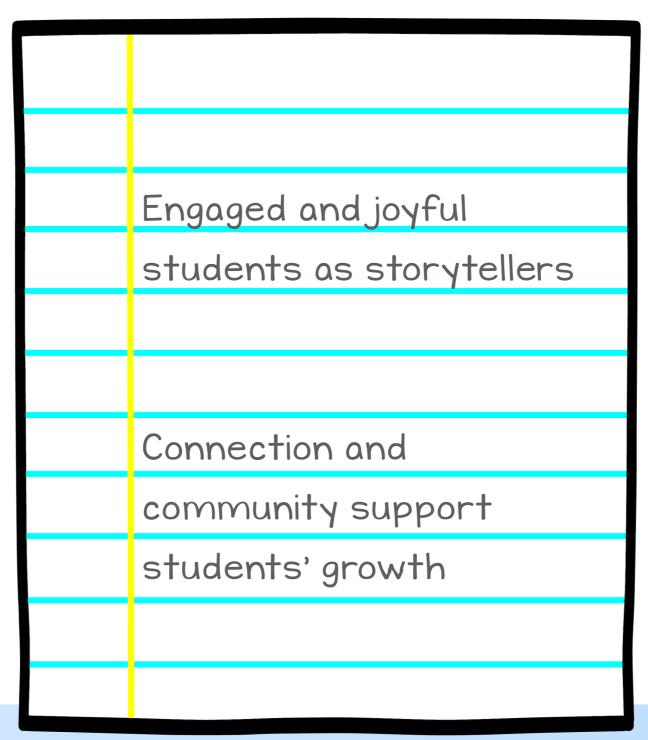
- -What are you writing a review of? Why did you choose that?
- -Can you orally share two reasons with your small group/partner?
- -Trade and read each other's reviews when you're done..





Closing Circle

Write a six word story about your takeaway from our time together, and share it in the Chat Box






"If children are not spending a significant portion of their day engaged in (reading and writing) texts that allow them to practice the strategies we are modelling, then we cannot possibly expect them to take on these strategies and use them independently."

—from Catching Readers Before They Fall









Reflections & Next Steps

Resources, research & activities shared this morning:

- ✓ BCK-3 ELA Big Ideas & Whole Class, Small Group, and Individual Practice Time
- ✓ The Morning Meeting a routine to connect and share
- ✓ Comprehensive Literacy Phonemic Awareness & Orthographic Mapping
- ✓ Reading Workshop connecting stories to the land, mentor text and mini-lesson
 - ✓ Interactive read aloud to support student engagement and vocabulary building
- ✓ Phonics scope and sequence, lesson flow for mastery of phonics principles
- ✓ Writers' Workshop mentor texts to launch persuasive writing by students
- ✓ Closing Circle six word stories

What is ONE thing you can commit to TRY in your classroom or role? Share it in the ChatBox...



To: Everyone ▼

Type message here...





Provincial Outreach POPEY Program for the Early Years







Lisa Thomas Program Manager & **Teacher Consultant**

lisa@popey.ca



Jen Kelly **Teacher Consultant**

jen@popey.ca



Calico Clark **Teacher Consultant**

calico@popey.ca



Sources

Books & Presentations

A Fresh Look at Phonics, Grade K-2 — Blevins

Phonics From A-Z - Blevins

The Daily Five - Boushey & Moser

Shifting the Balance — Burkins & Yates

Units of Study - Calkins, The Reading and Writing Project

Executive Skills & Reading Comprehension: Cartwright

The First Six Weeks of School - Denton & Kriete

Word Matters: Teaching Phonics and Spelling in the Reading/Writing Classroom — Fountas & Pinnell

Mindsets and Moves - Goldberg

Heggerty Phonemic Awareness Curriculum

Phonemic Awareness: The skills that they need to help them succeed! — Heggerty

From Confusion to Clarity: Defining Sight Words, High Frequency Words, Red Words, and Heart Words — Heggerty Workshop

Write from the Start: Writing Workshop in K-3 — POPEY Presentation by Lori Jamison

Launching the Writing Workshop - Leograndis

Letter Lessons & First Words - Mesmer

Trusting Readers - Scoggin & Schneewind

UFLI Foundations Manual



Sources

Videos

Balanced Literacy Diet - Word Wall I Spy

Balanced Literacy Diet - YouTube: Dramatic Vocabulary - Introducing Action Words

Balanced Literacy Diet - YouTube: Reviewing Letter-Sound Correspondence

Digital Resources

POPEY - Word Ladders

BC Ministry of Education - ELA Curriculum

BC Early Learning Framework

The Six Shifts - Burkins & Yates

Reading Rockets: What is the Alphabetic Principle?

Reading Rockets - Phonological and Phonemic Awareness: Introduction

Epic Books - I See Animals: Fish

Epic Books - The Upstream Journey of Salmon

Tim Rasinski's Word Ladders

